

То:	Nevada Division of Environmental Protection Nevada Environmental Response Trust
Cc:	Nevada Environmental Response Trust Stakeholders
From:	Jeff Lambeth, Director of Operations
Date:	February 20, 2017
Subject:	NERT – GWETS Operation Monthly Report – February 2017

At the request of the Nevada Environmental Response Trust (Trust), Envirogen Technologies, Inc. (ETI) is providing this summary of the groundwater extraction and treatment system (GWETS) operation and performance during February 2017.

Summary of GWETS Operation

Envirogen Technologies, Inc. (ETI) mechanically operated the GWETS normally in February 2017. The ion exchange (IX) system began operation on February 9, 2017 and received flow from extraction wells PC-118, PC-119, PC-120, PC-121, and PC-133, bypassing the FBR plant. The flow rate to the IX system averaged approximately 230 gallons per minute (gpm) during the portion of the month it was operational. The flow rate to the FBR plant averaged approximately 1,017 gpm during February 2017. At the end of the month, the GW-11 Pond volume was at 54.5 million gallons (MG), which would allow 5.5 days of available additional storage in the event of an emergency FBR plant shutdown with continued well field pumping. The water volume stored in the GW-11 Pond increased approximately 5.0 MG from the end of January 2017. The increase in volume of GW-11 was primarily a result of an increase in pumping of the extraction wells above what could be treated by the FBRs prior to operation of the IX system and a 28 hour diversion event described in the following section. The TK-101 tanks (as opposed to the GW-11 pond) were used for influent equalization for approximately 83% of the reporting period. When using these tanks, excess flows (i.e. flow that cannot be treated by the FBRs) are routed to GW-11 through unmetered overflow piping that are not reflected in the GW-11 Influent flow rate. This increase in pond volume during the reporting period was by design and inherent to NERT's operating strategy after consultation with the agencies. Figure 1 in this report depicts the actual GW-11 pond volumes and additional storage available.

The influent perchlorate concentration to the IX system averaged 2.5 mg/L for the month (flow-weighted average for the contributing wells). The influent perchlorate concentration to the FBR plant averaged 103 mg/L for the month, with a maximum concentration of 110 mg/L. In comparison, the influent perchlorate concentration for the month of January 2017 averaged 100 mg/l, with a maximum concentration of 110 mg/l.

Analytical data indicate that the permitted effluent discharges at GWETS Outfall 001 were within the NPDES permitted numerical discharge limits (Please see Attachment A, prepared by Ramboll Environ).

Enhanced Operational Metrics

Tables 1 and 2 provide a summary of the current GWETS operational metrics data for flow rates,

perchlorate and chromium concentrations, and mass removal. Figure 2 graphically presents historical perchlorate and chromium mass flux information.

Operational Issues

All routine plant repairs conducted by ETI were performed in accordance with the NERT Perchlorate Treatment System Operations Manual. The following is a list of operational issues and major repairs and/or equipment replaced during this reporting period.

1. GW-11

• ETI began using the GW-11 pond for influent equalization beginning February 9th at 3:00pm. Flow from the GW-11 pond was reduced on February 14th at 8:35 am and combined with Lift Station flow in the TK-101 tanks for equalization purposes. The average influent flow rate reported in Table 1 includes 23.5 days of no metered flow. As such the mathematical average is substantially lower than the actual flow rate when GW-11 was used for influent equalization.

2. Biological Plant

There were no significant plant interruptions. There was one unplanned diversions into GW-11 for the month of February. Below is a description of the event that occurred:

• Effluent Diversion to GW-11 on February 11th from 8:36 pm to February 12th 12:25 pm. The plant effluent was diverted due to underperforming biological activity in the FBR's and the presence of detectable concentrations of perchlorate in the effluent water. Adjustments were made by ETI and effluent discharge to the Las Vegas Wash resumed following laboratory verification of water quality. During this diversion, approximately 1.86 MG of effluent was returned to GW-11 resulting in an increase of water stored in GW-11.

3. Spills

There were no reportable spills in the month of February.

4. Maintenance

- Major maintenance performed by ETI in the month included:
- I. P2012 Media Return Pump The overload switch was undersized for the newly installed motor. ETI installed a temporary overload switch and ordered a replacement switch.
- II. AE601 DAF Turbidity Meter ETI replaced the turbidity sensor and light bulb.
- III. FI502 DAF, D501 The recycle flow orifice plate had rusted. ETI replaced it with a new plate.
- IV. FI506 DAF, D551 The recycle flow orifice plate had rusted. ETI replaced it with a new plate.
- V. Well PC-121 The 5 hp motor and the electrical "pigtail" were replaced.
- VI. Well I-L–The pump was pulled by ETI and a new ½ hp motor was installed. All other hardware was in good working condition.
- VII. T1702 Sand filter The sand filter was taken offline for repairs. The sand washers were repaired, new airlines were installed, the airlifts were rebuilt, and the sand was removed and washed by an outside contractor. Sand Filter repairs were completed and the filter was brought back online 3-7-17.
- VIII. P737 Electron Donor pump The pump was replaced with the spare and a new pump was

ordered to replace the shelf spare.

- IX. FBR Recycle Skids # 12" Durco butterfly valves were replaced with new 12" Brays butterfly valves.
- X. FBR 5/7 Carbon was loaded into the FBR's.
- XI. FBR 5 A new Hayward 12" swing check was installed on the discharge of P-3015 to replace the worn Technocheck 12" butterfly check valve. A new spool piece was also constructed and installed to accommodate the size difference.
 - Preventative Maintenance completed or being performed by ETI in the month included:
- I. Sequence Test ETI tested all signals related to the auto plant shutdown sequence.
- II. PH and ORP online analyzers ETI Calibrated and Standardized Units with buffer solutions.
- III. Plant Computer ETI generated a backup and cleaned the air filters for the computer enclosures.
- IV. Pond (GW-11) Level Sensor ETI removed and cleaned level sensor and checked the signal loop to the control room.
- V. AWF buddy wells the wells were tested for proper operation.
- VI. DAF vessels the vessels were inspected for proper operation.
- VII. Air Compressors Ingersoll Rand performed routine maintenance on the air compressors.

GWETS Upgrades and Facility Projects

The following is a summary of the initiatives in-progress during the reporting period at the direction of the Trust:

1. AP-5 Solids Removal

Tetra Tech continued to move forward with the AP-5 Solids Removal project and completed transfer of the contents of the AP-5 Pond to the tanks. Sediment washing was initiated as the material was transferred to the tank but decant liquids are not expected to be ready for treatment until mid-2017.

2. Lift Station #1 upgrades

The Ion Exchange system began operation in February. Record drawings and a Revised O&M manual were also completed and delivered to NDEP. This project is now complete.

3. IWF well modifications A proposal for the IWF has been prepared to address the Trust's desire to improve the flow meter accuracy and installation of VFDs on the extraction pumps. This proposal was submitted by ETI Engineering and is currently under review by the Trust.

4. Spill containment enhancements The work authorization for secondary containment modifications has been issued by the Trust. Work will begin in March 2017.

ECT Audit Findings

ETI has been addressing the recommendations provided in the Independent Audit of the GWETS performed by ECT. All activities are largely complete and as such, future reporting will cease. ETI will continue to work with the Trust on the implementation of long term items. Table 3 summarizes the status of the ECT Audit findings. Progress is reported in the Status column. Updates from the prior reporting period appear in bold, underlined text.

Nevada Division of Environmental Protection Nevada Environmental Response Trust

Equipment Availability Tracking

ETI operators continue to update the equipment tracking form on a weekly basis or whenever there is a change in the status of key equipment. During regular site visits, Tetra Tech field personnel verify the entries on the form, including both the operating status and confirmation of the inventory of required shelf spares. The equipment tracking form is included as Attachment B.

GWETS Staffing

ETI continues with 24-hour staffing of the GWETS at the direction of the Trust and continues to follow the security procedures in the Standard Operating Procedures (SOP)

Tables

Operational Metrics

Table 1 - Flow Rate and Perchlorate and Chromium Concentrations

Nevada Environmer	Nevada Environmental Response Trust I Groundwater Extraction and Treatment System I Monthly Stakeholder Metrics											
Location ID	Average Flow Rate (gpm)	Perchlorate (mg/L) ⁵⁶	Chromium (TR) (mg/L)⁵ ⁶	Chromium(VI) (mg/L) ⁵⁶								
SWF Total Extraction ²	633.8 ¹	7.5	0.0027	0.00044								
AWF Total Extraction ²	405.1 ¹	99	0.18	0.19								
IWF Total Extraction ²	64.7 ¹	818	7.0	7.1								
AP Area Total Extraction ³	5.2	1,415	NA	0.034								
GWTP Effluent⁴	79.7	795	0.21	ND								
GW-11 Influent ²	157.5	78	0.10	0.078								
GW-11 Effluent/ FBR Influent ⁴	1,017.4	103	0.065	0.057								

Notes:

TR = Total Recoverable; NA = Not Analyzed; ND = Not detectable above laboratory method detection limit (Chromium (VI) = 0.25 ug/L).

1: Sum of daily average flow for individual wells.

2: Perchlorate and chromium TR sampled monthly, values reported from TestAmerica.

3: Perchlorate, chromium TR and chromium (VI) sampled twice weekly, values reported from TestAmerica.

4: Perchlorate, chromium TR and chromium (VI) sampled weekly, values reported from TestAmerica.

5: All concentrations reported are monthly flow weighted averages.

6: ND analytical values are treated as zero values in the flow weighted average calculations.

Nevada Environmenta	Nevada Environmental Response Trust I Groundwater Extraction and Treatment System I Monthly Stakeholder Metrics											
Location ID	Perchlorate (lbs/month) ¹	Chromium (TR) (lbs/month) ¹	Chromium (VI) (lbs/month) ¹									
SWF Total Extraction	1,607	0.57	0.09									
AWF Total Extraction	13,540	25	26									
IWF Total Extraction	17,838	152	155									
AP Area Total Extraction	2,481	NA	0.06									
GWTP Effluent	21,364	5.7	0.00									
GW-11 Influent	4,138	5.3	4.1									
GW-11 Effluent/FBR Influent	35,404	22	20									

Notes:

TR = Total Recoverable; NA = Not Analyzed.

1: Total mass extracted is calculated from flow weighted average concentration and average flow (see Table 1).

LS #1 and S		Lesson Description	0(
Number	Ranking	Issue Description	Status Completed The flexible
		Lift Station #1 should be evaluated for repair and upgrade.	<u>Completed</u> The flexible hoses were replaced as part of the IX Upgrade. Rigid
1	Driority A	a. A high priority should be placed on abandoning and replacement of the flexible hoses and the aging parallel piping at Lift Station #1.	above ground extraction well piping will be replaced following startup of the new
1 Priority A		b. Lift Station #1 should be re-evaluated to assure that the designs, and the materials of construction, are consistent with the current and future facility needs in full recognition that this operation is likely to continue for a significant period of time.	IX treatment system. During the design of the Lift Station 1 upgrades ETI selected materials of constructed to ensure long- term reliability.
2	Priority A	The SWF vaults should be sealed using commercially available sealants used in Industry and wastewater treatment to prevent exfiltration.	<u>Completed.</u> ETI inspected all Seep Well Field vaults and sealed all vault penetrations with recommended foam. <u>In Process</u>
3	Priority A	The SWF well fields should be inspected and aging wells replaced as practicable. Much of the above grade plumbing is old and unreliable. Also, some of the wells cycle on and off fairly rapidly. This would indicate that the groundwater has been lowered or more likely, the well screens have become fouled, limiting the flow into the well.	The flexible hoses were replaced as part of the IX Upgrade. Rigid above ground extraction well piping will be replaced following startup of the new IX treatment system.
		The local hydrogeology around the rapidly dewatering wells should be analyzed and the wells should be replaced if it is determined that they have become fouled.	Aquifer evaluation of the SWF is currently ongoing as part of the COP. If necessary, well maintenance activities will be performed to improve well yield.
4	Priority A	The Audit Team recommends that ETI consider using a screening process capable of managing a higher solids content to address issues including the Boatmen bug spawns.	<u>Closed -</u> This issue occurs twice per year in spring and fall for a few weeks each time. ETI feels this is not necessary in light of future plans for the GW-11 pond, and this issue would be mitigated by those plans. Based on ETI's research, this is a common problem in ponds in the area.
5	Priority A	The auditors observed an area where crystals of unknown nature have formed at PC-99 R2/R3. NERT should sample the observed crystals and analyze their composition at the earliest opportunity. The R3 well enclosure had standing water and crystals formed both inside and outside of the well vault. The Audit Team also noted a damp area extending from the R3 vault to about 10 to 15 feet from the enclosure. The Audit Team did not collect samples from the damp area or of the observed crystals. While it is possible that the observed crystals are not perchlorate but rather salts resulting from the extremely hard water in the area, with no data available, caution should be observed.	Closed Crystals were hard water calcium from a leaking flange gasket. This area was cleaned and a new gasket was installed. NERT collected a soil sample immediately below the salt crystals previously observed on November 18, 2016 for laboratory analysis. During the sampling event NERT discovered that the salt crystals were no longer present on the side of the well vault. Salt crystals in this area tend to be transient in nature. The analytical

Table 3 - Status of ECT Audit Recommendations

	1		
			results indicate the presence of perchlorate in soil at a concentration of 19 mg/kg. This concentration is below the NDEP's Residential Basic Comparison Level. However, this situation will be further evaluated as part of the Phase 2 Remedial Investigation.
6	Priority B	A detailed inspection of the SWF underground piping should be performed to estimate the remaining useful life.	<u>Closed</u> As part of the RI/FS NERT will re-evaluate the SWF and its conveyance piping.
7	Priority B	All abandoned equipment should be removed from the operating areas of the operation. To be further examined by the Trust.	<u>Ongoing</u> Abandoned equipment will be removed as various upgrades occur throughout the plant.
8	Priority B	The access doors at the SWF vaults should be replaced with doors that have modern safety latches and are physically manageable in order to make inspection access easier for the operating staff.	<u>Closed</u> ETI does not believe that modifications are necessary to operate the doors. Our staff believe they can safely operate the doors.
9	Priority B	Concurrent with plans to expand the loading of perchlorate to the FBRs, the capacity of the solids handling systems in general, and the DAFs specifically, should be evaluated for upgrade.	<u>Closed</u> Completed, both of the DAFs have recently been rehabilitated. The DAF design is more than adequate for the solids generated a full plant load.
10	Priority B	The remaining Penn Valley Double Disc Pumps should be replaced with air-driven double diaphragm pumps as they fail. There should be a review of the need for additional process air to operate the new pumps.	In Process Currently ETI is in progress with the pump replacements. Three of the four pumps have been replaced with air-driven diaphragm pumps,\ the remaining Penn Valley Double Disc Pump will be replaced as they fail.
11	Priority C	A hydraulic analysis should be performed from the discharge port of the variable frequency pumps to the discharge point at the Las Vegas Wash to identify (and eliminate) the areas of highest flow loss.	<u>Complete</u> NERT has completed a pipeline flow evaluation and is planning infrastructure upgrades in 2017 to address this issue.
12	Priority C	As the submersible pumps reach the end of their useful life, they should be replaced with more appropriate technology, such as vertical turbine pumps, for increased reliability and ease of service.	<u>Complete</u> Vertical turbine pumps were installed as part of the upgrade project for both LS- 3 and LS-2.

Number	Ranking	Issue Description	Status
1	Priority A	Incorporate all contractor supplied maintenance into the JobCal system.	<u>Complete</u> All contractor supplied maintenance activities are being logged in the JobCal computer maintenance management system.
2	Priority B	Improve detail captured in JobCal to include actual level of effort expended in repairs.	Complete ETI has worked with the staff to improve the capture of information and detail

	-		
			that is logged into the
			JobCal computer
			maintenance management
			system. Complete
			NERT has established a
			new data transfer protocol
			that streamlines the
		Streamline the management of water quality data to assure	management of water
2	Dei aritu D	accountability.	quality data amongst the
3	Priority B		NERT team
			members. External
			accessibility will be
			improved with the
			implementation of GWETS/NET
Operations	Monitoring		GWEIS/NET
Number	Ranking	Issue Description	Status
			In Process
		Complete conversion of All SCADA systems to a single system –	The existing Chromium
1		presumably the Siemens system.	Treatment Plant control
			system will be replaced
			when this plant is upgraded or replaced.
	1	· · · · · · · · · · · · · · · · · · ·	<u>Completed by NERT</u>
		Incorporate online access and back-up to allow ETI experts to remotely	GWETS/NET will provide
2		observe and control operations.	remote access to
			operational data by NERT
			and ETI.
Facilities Ma		Leave Description	01-1
Number	Ranking	Issue Description	Status
			<u>Complete</u> The initial plant survey was
			completed and actions
		Infrared electrical surveys should continue to document any potential	where needed was taken.
1	Priority A	degradation of electrical and mechanical connections over time and use.	The next survey has been
			incorporated into Job Cal
			as a re-occurring (PM)
			event, and is scheduled
			again for December 2016.
			<u>Complete</u> ETI brought in a certified
			electrician who identified
			motor skids that were not
		The electrical grounding within the plant should also be reassessed to	properly grounded. Since
2	Priority A	make sure that no ground faults are present.	then ETI has installed
			grounding where it was
			missing. Based on the site
			electrical drawings, all
			known discrepancies have been addressed.
	+		Complete
			Any VFD systems to be
		Limit the length of wiring run from the VFD to the motor/pump units to a	installed will have a limited
3	Priority A	maximum of 150 feet.	cable run, less than 150
			feet or based on
			manufacturers
			recommendations.
		The motor bearings in motor units operated with VFDs should be	<u>Complete</u> ETI is currently using
		lubricated utilizing conductive grease to prevent electrical arching within	conductive grease. The
4	Priority A	the motor bearings even if a ground fault occurs.	use of conductive grease
			is currently being logged
			into Job Cal.
	+		
			<u>Complete</u> ETI has further leveraged
_		Utilize full Asset Management Capabilities of Job Cal. As per above,	Job Cal and will continue
5	Priority A		to expand its use in facility
			operations.
	t	I contraction of the second seco	i

6	Priority A	Incorporate age of equipment and expected serviceable life for all major equipment.	<u>Complete</u> ETI has further leveraged Job Cal and will continue to expand its use in facility operations.
7	Priority A	Incorporate all contractor supplied maintenance into the JobCal system.	<u>Complete</u> ETI has further leveraged Job Cal and will continue to expand its use in facility operations.
8	Priority B	Improve detail captured in JobCal to include actual level of effort expended in repairs.	<u>Complete</u> ETI has further leveraged Job Cal and will continue to expand its use in facility operations.
Training			
Number	Ranking	Issue Description	Status
1	Priority B	In Process ETI is continuing to improve new employee training and documentation of said program. The training program and the appropriate documentation will be complete by April 2017.	
HazWaste a	nd Recycling		
Number	Ranking	Issue Description	Status
1	Priority B	Install a can puncturer and develop a program to handle aerosol cans to assure that the waste cans are "RCRA empty" at atmospheric pressure.	<u>Complete</u> Complete and on-site.
2		Containers storing used oil should be labeled correctly and be moved to	Complete
	Priority B	a location where they are protected from the elements.	
3	Priority B Priority C	a location where they are protected from the elements. As a good management practice for CESQGs obtain an EPA identification number.	<u>Completed by NERT</u> .
3	-	 a location where they are protected from the elements. As a good management practice for CESQGs obtain an EPA identification number. As a good management practice for CESQGs develop and maintain a waste manifest tracking log to manage all of the shipping and receiving manifests for all waste shipments. 	
	Priority C	 a location where they are protected from the elements. As a good management practice for CESQGs obtain an EPA identification number. As a good management practice for CESQGs develop and maintain a waste manifest tracking log to manage all of the shipping and receiving 	Completed by NERT. Completed by NERT Complete and Ongoing
4	Priority C	 a location where they are protected from the elements. As a good management practice for CESQGs obtain an EPA identification number. As a good management practice for CESQGs develop and maintain a waste manifest tracking log to manage all of the shipping and receiving manifests for all waste shipments. Continue to manage universal waste per the universal waste 	Completed by NERT.

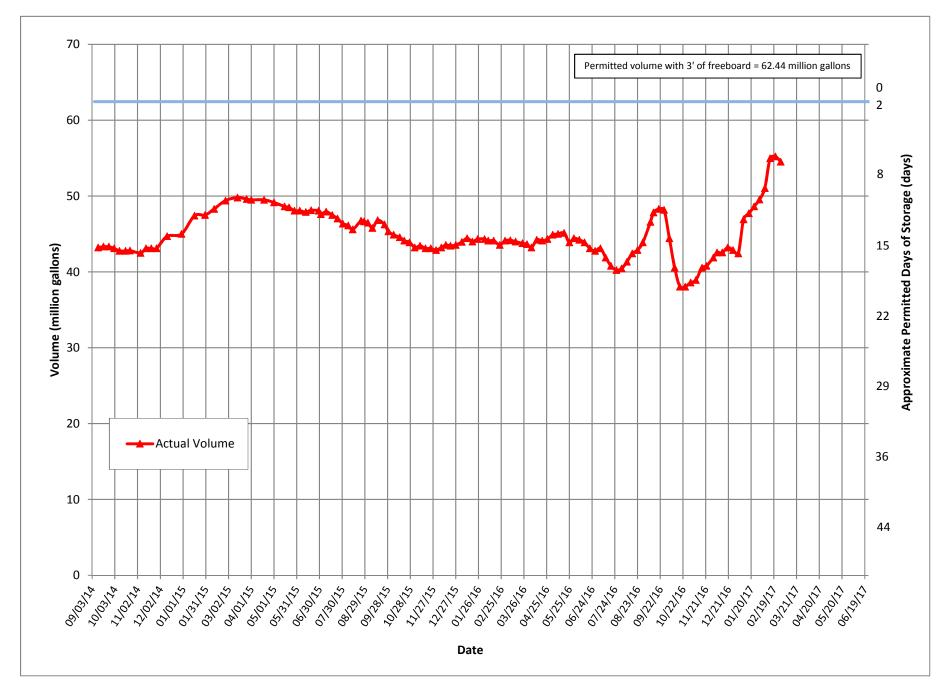
Notes:

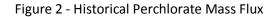
Changes in activity status from the prior month are displayed in the Status column with **bold**, **underlined font**.

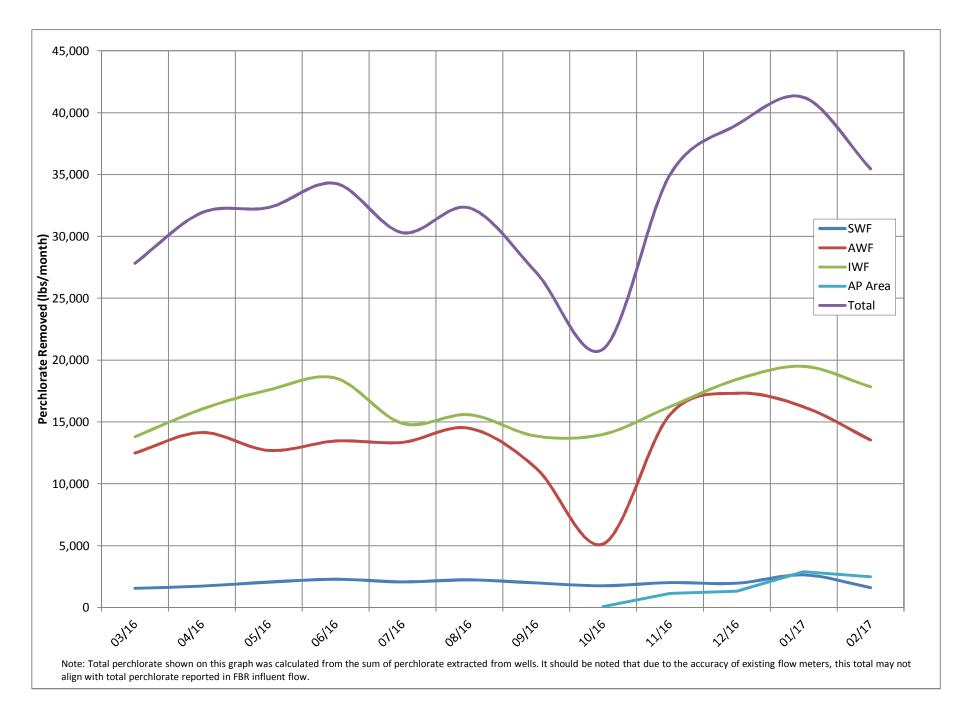
Figures

Operational Metrics

Nevada Environmental Response Trust GW-11 Pond Volume Update 2/28/2017







Attachment A

NPDES Tracking Sheet (Prepared by ENVIRON)

		Treated Effluent at Outfail 001																													
	Contir	uous	Daily Sampl	es, compo	osited weekly			Weekly Grab Samples									Weekly, col	llected s	eparately		Quarterly										
	Flow Rate		Flow Rate Perchic		Perchlorate		Perchlorate		Perchlorate			pН	Hexavalent Chromium	Total Chromium	Manganese	Total Iron	Total Inorganic Nitrogen (TIN)		ended Solids SS)	Total A	mmonia	as N	Total	l Phosphore	us as P		BODs	s (inhibite	ed)		Total Dissolved Solids (TDS)
	30-Day Avg. (MGD)	Daily Maximum (MGD)	30-Day / (μg/L		30-Day Avg. (Ibs/day)		Daily Min. Daily (S.U.) Max. (S.U.)	Daily Max. (µg/L)	Daily Max. (µg/L)	Daily Max. (µg/L)	Daily Max. (µg/L)	Daily Max. (mg/L)	Daily Max. (mg/L)	30-Day Avg. (Ibs/day)		-Day Avg. bs/day)			30-Day Avg (Ibs/day)			30-Day Avg.	Daily Max. (mg/L)	30-Day Avg. (Ibs/day)		Daily Max. (mg/L)					
	2.52	2.88	18		0.38		6.5 9.0	10	100	5,000	10,000	20	135	2,839		20*			10*			25	40	525		8,000					
January 2017	1.38	1.42	1.3		0.014		6.75 7.13	0.125	30	510	9.600	0.60	62	370		4.8			1.1			2.4	4.3	28							
February 2017	1.28	1.44	9		0.08		6.72 7.16	0.125	36	530	4,200	0.59	25	220		3.2			0.9			5.7	8.4	59		5,400					
-																															
	Daily Grab Sample Dates	Composite Sample Date		µg/L	lbs/day	Sample Date	s.u.	μg/L	μg/L	μg/L	μg/L	mg/L	mg/L	lbs/day		mg/L	lbs/day		mg/L	lbs/day	Sample Date	mg/L		lbs/day	Sample Date	mg/L					
	1/1 - 1/7	1/7/2017	ND (<2.5)	1.3	0.014	1/3/2017	6.76	ND (<0.25)	8.0	280	3,100	ND (<0.50)	26	300		0.35	4.0		0.046	0.53	1/4/2017	2.2		25							
	1/8 - 1/14	1/14/2017	ND (<2.5)	1.3	0.015	1/11/2017	7.03	ND (<0.25)	30	410	9,600	0.60	62	728		0.60	7.0		0.13	1.5	1/11/2017	ND (<0.50)	0.25	2.9	1/10/2017	5,400					
	1/15 - 1/21	1/21/2017	ND (<2.5)	1.3	0.015	1/16/2017	7.13	ND (<0.25)	17	510	3,400	ND (<0.50)	27	313		0.23	2.7		0.078	0.91	1/18/2017	4.3		50							
	1/22 - 1/28	1/28/2017	ND (<2.5)	1.3	0.014	1/24/2017	6.89	ND (<0.25)	29	480	3,100	ND (<0.50)	22	247		0.37	4.2		0.079	0.89	1/25/2017	2.9		33							
	1/29 - 2/4	2/4/2017	ND (<2.5)	1.3	0.014	1/30/2017	6.75	ND (<0.25)	16	390	3,100	0.52	23	263		0.52	5.9		0.13	1.5	2/1/2017	3.9		45							
	2/5 - 2/11	2/11/2017	34^	34	0.29	2/6/2017	7.00	ND (<0.25)	21	460	4,200	ND (<0.50)	25	211	ND (<0.10)	0.050	0.42		0.13	1.1	2/10/2017	8.4		71							
	2/12 - 2/18	2/18/2017	ND (<2.5)	1.3	0.014	2/13/2017	7.16	ND (<0.25)	36	320	340	ND (<0.50)	19 24	206 260		0.12	1.3		0.11	1.2	2/15/2017	5.2		56							
	2/19 - 2/25	2/25/2017	ND (<2.5)	1.3	0.015	2/21/2017	6.73	ND (<0.25)	10	480	3,900	0.59	19	224		0.59	7.0		0.059	0.70	2/22/2017	5.4		64							
	2/26 - 3/4	3/4/2017	NA	NA	NA	2/27/2017	6.72	ND (<0.25)	8.9	530	3,400	ND (<0.50)	19	222		0.36	4.2		0.046	0.54	3/1/2017	NA		NA							
						3/6/2017	NA	NA	NA	NA	NA	NA	NA	NA	NA	NA	NA	NA	NA	NA	3/8/2017	NA		NA	I						

Note: All analytical responsibilities are performed by TestAmerica Laboratories, Inc. (TestAmerica) in Irvine, California, unless otherwise indicated.

Note: no subsystant reproductive of the 34 upper setup, the individual data (Head and a storte), inclusion in write, calculation, unless oune wate monatator. A Following reciptor (the 34 upp) result, the individual data (Head and a storte), inclusion and a storte water individual at (Head and a storte) and a storte water individual at (Head and a storte) with a laboratory to create a new effluent composite sample. All re-analyzed effluent samples were also composited by the laboratory to create a new effluent composite sample. All re-analyzed effluent samples were non-detect for perchiorate. NA > Not Available To Date

ND = Not Detected above laboratory reporting limit; concentration in adjacent cell to right is one-half the reporting limit (per Permit condition)

Not into tests above indicatory reporting minit, concentration in segments certaining is some name the reporting minit per remit containing - a Analyte detected, see column adjacent to right a adjacent to right.
To a subject detected, see column adjacent to right adjacent to right adjacent to right adjacent to right adjacent to right.
To a function of 20 lbs/day applies between April 1 and September 30; no limits apply the rest of the year.
Last Updated: March 10, 2017

Attachment B

Equipment Tracking Form

Sub- System	P&ID	Description	Status ¹	Checked	Criticality ²	Notes
		Main Plant Equipment				
1		Seep Wells and Lift Station 1				
1.01		Seep Well Field, 9 wells	Running		2	The 3" CPVC piping on PC-99r3 was replaced as the glue joints showed signs of wear.
1.02		Lift Station 1 Lift Pump A	Running			
1.03		Lift Station 1 Lift Pump B	Standby			
1.04		Area in and around Lift Station 1	Running		4	Contractors continued work around the liftstation including painting, removal of old hardware and housekeeping from the upgrade. The sample tray was reconnected. The saddle tap was removed and cleaned to ensure a good seal on the header.
2		Athens Road Wells and Lift Station 3				
2.01		Athens Road Well Field, 9 wells	Running			
2.02		Lift Station 3 Lift Pump A	Standby			
2.03		Lift Station 3 Lift Pump B	-			
2.04		Area in and around Lift Station 3	Running			
3		Lift Station 2 and Transmission Pipelines				
3.01		Influent Pipeline	In operation			
3.02		Effluent Pipeline	•		2	The new combo valves have been received. A scheduled down will be set up for installation.
3.03		Lift Station 2 Lift Pump A	-			
3.04		Lift Station 2 Lift Pump B	Standby			
3.05		Area in and around Lift Station 2	Running			
4		Interceptor Wells and Cr Treatment Plant				
4.01		IWF Well Field, 30 wells	0		2	A new 1/2hp motor was installed on I-L.
4.02		Ferrous Sulfate Feed System				
4.03		Polymer Feed System				
4.04		Clarifier	In operation			T
4.05		Filter Press			3	The internal housing was installed on the press pump. New barbed discharge fitting were also installed.
4.06		GWTP Effluent Tank	In operation			
4.07		Interceptor Booster Pump A	-			
4.08		Interceptor Booster Pump B				
4.09		Area In And Around GWTP	Running			
5		Equalization Area and GW-11 Pond				
5.01	PID10A	Pond GW-11				
5.02	PID10A	Pond Water Pump - P101A	-			
5.03	PID10A	Pond Water Pump - P101B				
5.04	PID10A	Equalization Tanks	In operation			

Running - Unit is in operation

Criticality Codes

1= Critical - Cannot continue with operation until repairs made

2 = Important - Can still operate safely and in compliance with permits, but risks are increased

3 = Moderate - Work needs to be performed, but plant can still operate with redundancy that is in place

Maintenance - Out of service for maintenance 3 = Off - Not currently needed for use, but can be placed in service 4 =

Standby - Spare or duplicate, not currently in operation

Sub- System	P&ID	Description	Status ¹	Checked	Criticality ²	Notes
5.05	PID10A	Area in and Around EQ	In operation			
5.06	PID10A	Raw Water Feed Pump - P102A				
5.07	PID10A	Raw Water Feed Pump - P102B	Running			
5.08	PID10A	F-101 Filters	Running			
5.09	PID10B	Carbon Absorber - LGAC 201A				
5.10	PID10B	Carbon Absorber - LGAC 201B				
5.11	PID10B	Carbon Absorber - LGAC 201C	Running			
6		First Stage FBRs A, 1 & 2				
6.01	PID14	FBR A				
6.02	PID14	Separator Tank - 1401				
6.03	PID14	Media Return Pump - P 1401				
6.04	PID14	P1401A				
6.05	PID01A	P1401B				
6.06	PID01A	FBR 1	Running			
6.07	PID02A		Running		2	New 12" butterfly valves were installed to replace the worn original valves.
6.08	PID01A	First Stage Separator Tank - T2011	Running			
6.09	PID01A	Media Return Pump - P2011	Running			
6.10	PID01A	First Stage FBR Pump - P1011	Standby			
6.11	PID01A	First Stage FBR Pump - P1012	Running			
6.12	PID01A	First Stage FRB Pump - P101A	Running			
6.13	PID07A	FBR A pH Feed Pump - P71A	Off			
6.14	PID07A	FBR 1 pH Feed Pump - P711	Off			
6.15	PID07A	FBR 2 pH Feed Pump - P712				
6.16	PID07A	FBR A Nutrient (Urea) Feed Pump - P72A	Off			
6.17	PID07A	FBR 1 Nutrient (Urea) Feed Pump - P721				
6.18	PID07A	FBR 2 Nutrient (Urea) Feed Pump - P722				
6.19	PID15	FBR A Nutrient (Phos Acid) Feed Pump - P1520A				
6.20	PID15	FBR 1 Nutrient (Phos Acid) Feed Pump - P1521				
6.21	PID15	FBR 2 Nutrient (Phos Acid) Feed Pump - P1522				
6.22	PID07B	FBR A Electron Donor Assembly Pump - P73A	-			
6.23	PID07B	FBR 1 Electron Donor Assembly Pump - P731				
6.24	PID07B	FBR 2 Electron Donor Assembly Pump - P732				
7		First Stage FBRs 3 & 4				
7.01	PID01B	· · · · · · · · · · · · · · · · · · ·	Running			
7.02	PID01B		Running			
7.02	PID02B	First Stage Separator Tank - T2012	0			

Running - Unit is in operation Standby - Spare or duplicate, not currently in operation

Maintenance - Out of service for maintenance

Criticality Codes

1= Critical - Cannot continue with operation until repairs made

2 = Important - Can still operate safely and in compliance with permits, but risks are increased

3 = Moderate - Work needs to be performed, but plant can still operate with redundancy that is in place

Off-Not currently needed for use, but can be placed in service 4 = Low - Minor repairs that in no way alter the performance of the plant

Sub- System	P&ID	Description	Status ¹	Checked	Criticality ²	Notes
7.04	PID01B	Media Return Pump - P2012	Running		3	New centrifugal pump and piping was installed using an eductor to remove the solids from the separator.
7.05	PID01B	First Stage FBR Pump - P1013	-			
7.06	PID01B	First Stage FRB Pump - P1014	Running			
7.07	PID01B	First Stage FBR Pump - P102A	Running			
7.08	PID07A	FBR 3 pH Feed Pump - P713	Running			
7.09	PID07A	FBR 4 pH Feed Pump - P714	Running			
7.10	PID07A	FBR 3 Nutrient (Urea) Feed Pump - P723				
7.11	PID07A	FBR 4 Nutrient (Urea) Feed Pump - P 724	Off			
7.12	PID15	FBR 3 Nutrient (Phos Acid) Feed Pump - P1523	Running			
7.13	PID15	FBR 4 Nutrient (Phos Acid) Feed Pump - P1524	Running			
7.14	PID07B	FBR 3 Electron Donor Assembly Pump - P733	Running			
7.15	PID07B	FBR 4 Electron Donor Assembly Pump - P734	Running			
8		Second Stage FBRs 5 & 6	-			
8.01	PID03A	FBR 5	Running		1	A new swing wafer check valve was installed to replace the leaking butterfly check valve. Carbon was loaded into the vessel.
8.02	PID03A	FBR 6	Running			
8.03	PID03C	Second Stage Separator Tank - T3011	Running			
8.04	PID03A	Media Return Pump - P3011	Running			
8.05	PID03A	Second Stage FBR Pump - P3015	Running			
8.06	PID03A	Second Stage FBR Pump - P3016				
8.07	PID03A	Second Stage FBR Pump - P301A	Running			
8.08	PID07A	FBR 5 pH Feed Pump - P715	Off			
8.09	PID07A	FBR 6 pH Feed Pump - P716				
8.1	PID07A	FBR 5 Nutrient (Urea) Feed Pump - P725				
8.11	PID07A	FBR 6 Nutrient (Urea) Feed Pump - P726				
8.12	PID07B	FBR 5 Electron Donor Assembly Pump - P735				
8.13	PID07B	FBR 6 Electron Donor Assembly Pump - P736	Running			
9		Second Stage FBRs 7 & 8				
9.01	PID03B		Running		2	Carbon was loaded into the FBR. Contractors installed two new 12" butterfly valves on the FBR skid.
9.02	PID03B		Running			
9.03	PID03D	Second Stage Separator Tank - T3012				
9.04	PID03B	Media Return Pump - P3012				
9.05	PID03B	Second Stage FBR Pump - P3017	-			
9.06	PID03B	Second Stage FBR Pump - P3018				
9.07	PID03B	Second Stage FBR Pump - P302A				
9.08	PID07A	FBR 7 pH Feed Pump - P717	Off			

Running - Unit is in operation

Standby - Spare or duplicate, not currently in operation

Maintenance - Out of service for maintenance

Criticality Codes

1= Critical - Cannot continue with operation until repairs made

2 = Important - Can still operate safely and in compliance with permits, but risks are increased

3 = Moderate - Work needs to be performed, but plant can still operate with redundancy that is in place

Off - Not currently needed for use, but can be placed in service 4 = Low - Minor repairs

Sub- System	P&ID	Description	Status ¹	Checked	Criticality ²	Notes
9.09	PID07A	FBR 8 pH Feed Pump - P718	Off			
9.10	PID07A	FBR 7 Nutrient (Urea) Feed Pump - P727	Off			
9.11	PID07A	FBR 8 Nutrient (Urea) Feed Pump - P728	Off			
9.12	PID07B	FBR 7 Electron Donor Assembly Pump - P737	Running			
9.13	PID07B	FBR 8 Electron Donor Assembly Pump - P738	Running		2	New chemical metering pump was installed. The worn pump will be sent out for repairs.
10		Aeration and DAF System				
10.01	PID04	Aeration Tank	In operation			
10.02	PID04	Aeration Blower - B401	0			
10.03	PID04	Bio filter	In operation			
10.04	PID04	Nutrient Solution	Running			
10.05	PID04	Bio filter Sump				
10.06	PID04	Nutrient Pump - P401	Running			
10.07	PID04	Bio filter Sump Pump - P402A	Standby		2	The sump pump was replaced. The discharge is diverted to the sump until a down day can be set up to reconnect to recycle through the system.
10.09	PID04	Bio filter Blower	Running		2	A new belt was installed, and the motor was realigned to keep tension on the shaft.
10.10	PID05	DAF Pressure Tanks				
10.11	PID05	DAF Vessel - D501	Running			
10.12	PID05	DAF Pressure Pump - P501	Running			
10.13	PID05	DAF Float Pump - P502	Running			
10.14	PID05	DAF Vessel - D551	Running			
10.15	PID05	DAF Pressure Pump - P551	Running			
10.16	PID05	DAF Float Pump - P552	Running			
10.17	PID05	Screw Conveyer Drive	Standby			
10.18	PID05	Skimmer Drive	Running			
11		Pumping System (Old Effluent)				
11.01	PID06	Effluent Tank 601	In operation			
11.02	PID06	Effluent Pump - P601	Running			
11.03	PID06	Effluent Pump - P602	Standby			
12		Sand Filter System				
12.01	PID17	Sand Filter			2	The sandfilter is offline for maintenance. The header was separated to clean the piping. All new airlines have been replaced as well as all of the fittings.
12.02	PID17					
12.03	PID17	Filter Reject Pump - P1701A				
12.04	PID17	Filter Reject Pump - P1701B	Running			
13		Effluent Tank and Pumping				

Running - Unit is in operation Standby - Spare or duplicate, not currently in operation

Maintenance - Out of service for maintenance

Criticality Codes

1= Critical - Cannot continue with operation until repairs made

2 = Important - Can still operate safely and in compliance with permits, but risks are increased

3 = Moderate - Work needs to be performed, but plant can still operate with redundancy that is in place

Off-Not currently needed for use, but can be placed in service 4 = Low - Minor repairs that in no way alter the performance of the plant

Sub- System	P&ID	Description	Status ¹	Checked	Criticality ²	Notes
13.01	PID10C	UV Effluent Tank	Running			
13.02	PID10C	Effluent Booster Pump - P1302A	Running			
13.03	PID10C	Effluent Booster Pump - P1302B				
13.04	PID10C	Area Around Effluent and North D-1	Running			
14		Solids Collection and Pressing System				
14.01	PID16					
14.02	PID16	Solids Storage Effluent Pump - P1601				
14.03	PID16	Solids Cond. Tank	In operation			
14.04	PID09	Sludge Mixer	Running			
14.05	PID09	Filter Press Pump - P901	Running			
14.06	PID09	Filter Press Pump - P902	Running			
14.07	PID09	West Press	Standby			
14.08	PID09	East Press	Running			
14.09	PID09	Filtrate Tank	In operation			
14.10	PID09	Filtrate Tank Effluent (recycle) Pump - P903	Running			
		Chemical Systems				
15		Electron Donor System				
15.01	PID07B	Electron Donor Tank	In operation			
15.02	PID07B	Booster Pump P739A	Running			
15.03	PID07B	Booster Pump P739B	Standby			
17	PID07C	Micro Nutrient System	In operation			
18	PID07C	Hydrogen Peroxide System	In operation			
19	PID07C	De-Foam System	In operation			
20	PID15	Nutrient (Phosphoric Acid) System (Tank only - pumps included in FBRs) Nutrient (Urea) System	In operation			
21	PID07A	(Tank only - pumps included in FBRs)	In operation			
22	PID07A	pH System Tank and effluent pH feed pump only - other pumps) included in FBRs)	In operation		2	The piping was replaced. The glue joints and O-rings were worn.
23	PID07C	Ferric Chloride System	In operation			
24	PID07B	Polymer Systems - DAF	In operation		3	A new spare polymer system has been set up and is ready for service.
25	PID09	Polymer System - Solids Dewatering (2 tanks, 2 centrifugal pumps, mixer, volumetric feeder)	In operation			
		Utility Systems				
26		Compressed Air System				
26.01	PID08	West Compressor	Running			
26.02	PID08	East Compressor	Running			

Running - Unit is in operation Standby - Spare or duplicate, not currently in operation Criticality Codes

1= Critical - Cannot continue with operation until repairs made

2 = Important - Can still operate safely and in compliance with permits, but risks are increased

3 = Moderate - Work needs to be performed, but plant can still operate with redundancy that is in place

 Maintenance - Out of service for maintenance
 3 = Moderate - Work ne

 Off - Not currently needed for use, but can be placed in service
 4 = Low - Minor repairs

Sub- System	P&ID	Description	Status ¹	Checked	Criticality ²	Notes
26.03	PID08	O2 Compressor	Running			
26.04	PID08	Compressed Air Receiver Tank	In operation			
26.05	PID08	Air Dryer	Running			
26.06	PID08	Oil Removal Filter	In operation			
26.07	PID08	Particulate Filter	In operation			
27	PID16	Oxygen System	In operation			
28		GWETS Plant Controls/ Siemens Controls	In operation			
29		Well Control System/ Allen Bradley Controls	In operation			
30		MCC FBR Pad	In operation			
31		MCC in D-1	In operation			
32		MCC in EQ area	In operation			
		Miscellaneous Systems				
33		Operations Office/Network	In operation			
34		Laboratory Analyzers			2	Thermo-Fisher has come out to perform PM's on the IC units.
35		Security Systems	In operation			
		Shelf Spares				
		Media Return Pump Rebuild Kit	In stock			
		pH Feed Pump	In stock			
		Nutrient Feed Pump	In stock			
		Electron Donor Feed Pump	In stock		1	New pumps have been ordered to replace the shelf spare.
		Phosphoric Acid Feed Pump				
		Interceptor Well Pumps (4 each)				
		Seep Well Pump (1 each, same as Athens so total of 2)				
		Athens Road Well Pump (1 each, same as Seep so total of 2)	In stock			Spares are on the shelf.

Running - Unit is in operation Standby - Spare or duplicate, not currently in operation Maintenance - Out of service for maintenance Off - Not currently needed for use, but can be placed in service Criticality Codes

1= Critical - Cannot continue with operation until repairs made

2 = Important - Can still operate safely and in compliance with permits, but risks are increased

3 = Moderate - Work needs to be performed, but plant can still operate with redundancy that is in place